

DRAWING NO: P03

water) if necessary.

The Architects take no responsibility for any dimensions obtained by scaling from this drawing. If no dimension is shown the recipient must ascertain the dimension specifically from the Architect or by site measurement. Supplying this drawing in digital form is solely for convenience and no reliance may be placed on digital data.

All data must be checked against hard copy. Dimensions must be checked on site.

Any discrepancies must be reported to the Architect immediately. All drainage runs, connections, lines, levels and inverts are assumed, these are to be confirmed on site and agreed with LA Building Inspector and Babtie (welsh

This drawing to be read in conjunction with consultants drawings, calculations and report, and the designer's risk assessment (where CDM is compliant).

The Architect will not be held responsible for any works carried out prior to Building Regulation/Planning Approval

The Architect takes no responsibility for any material/product changes/alterations on site without his/her written consent.

Copyright
These drawings and designs are protected by the copyright design and patent act of 1988 which prevents any copying of the drawings/design without the architects permission. Under the R.I.B.A standard form of appointment JPH Architects Ltd retain the copyright.

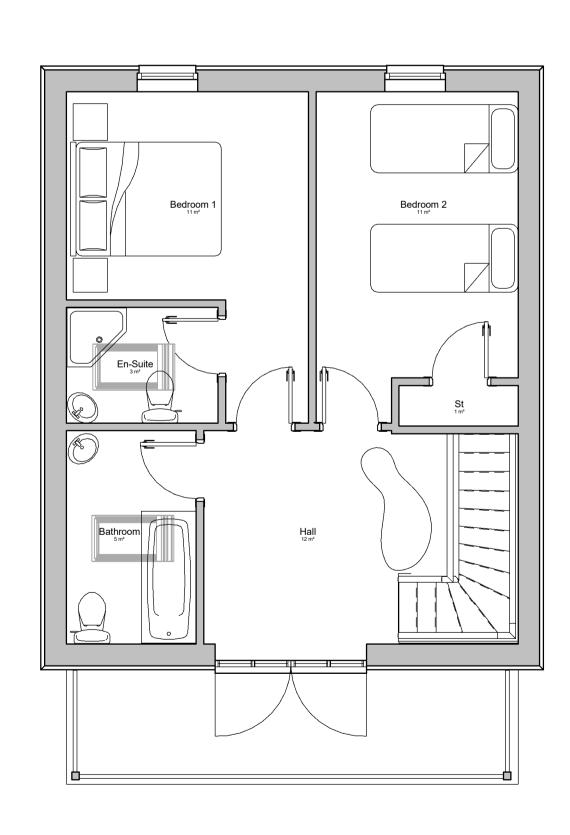
1.Ground Floor Level

Side 1 Elevation

1:50

Rear Elevation

1:50







2.First Floor 1:50

Side 2 Elevation

1:50

Front Elevation 1:50

2 BED 2 STOREY

DATE REV DESCRIPTION DWN CHECK

DRAWING NO: P03

PROJECT:
NORTHOP COUNTRY J&T GIZZI WORK DESCRIPTION: INDICATIVE UNIT TYPE LODGE PARK

DATE: 21.02.19 CAD REF:SK03

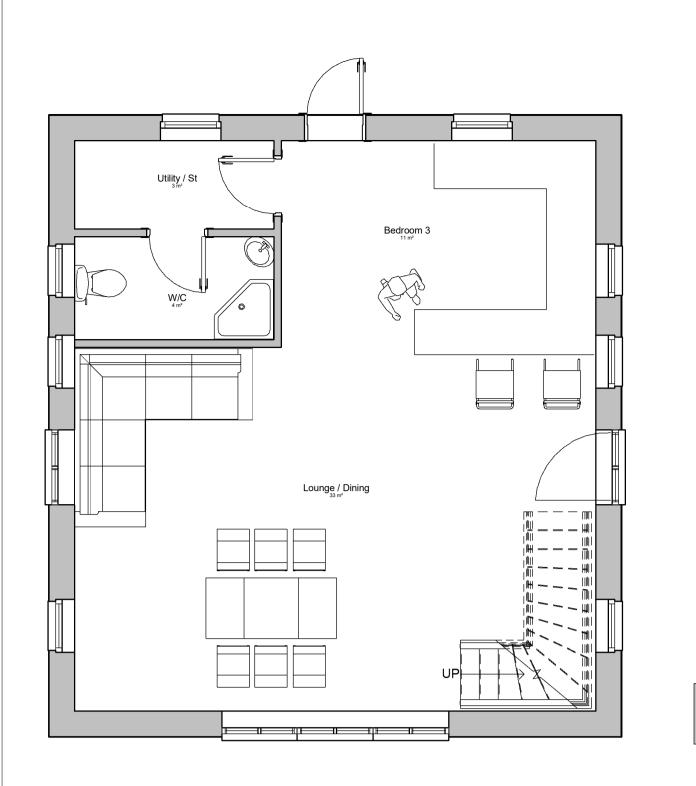
SCALE: Varies @A1 PROJECT NO:27_17 FILE NO:PXREF21.02.19 DRAWING TYPE: P



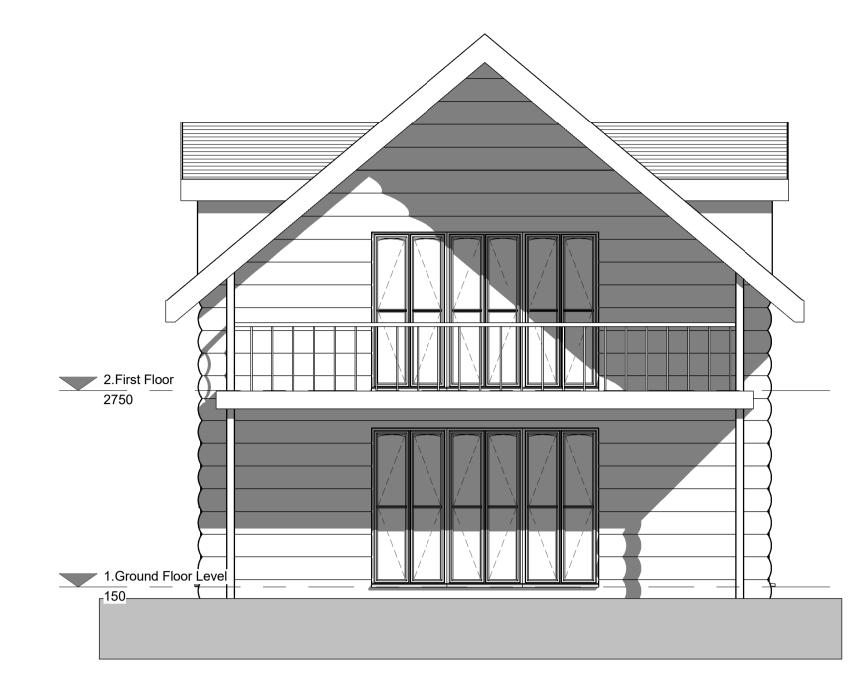
ARCHITECTS

Certified Passivhaus Designers & Code for Sustainable Homes Assessors

INDICATIVE UNIT TYPES







DRAWING NO: P02

water) if necessary.

on site without his/her written consent.

The Architects take no responsibility for any dimensions obtained by scaling from this drawing. If no dimension is shown the recipient must ascertain the dimension specifically from the Architect or by site measurement. Supplying this drawing in digital form is solely for convenience and no reliance may be placed on digital data.

All data must be checked against hard copy. Dimensions must be checked on site.

Any discrepancies must be reported to the Architect immediately. All drainage runs, connections, lines, levels and inverts are assumed, these are to be confirmed on site and agreed with LA Building Inspector and Babtie (welsh

This drawing to be read in conjunction with consultants drawings, calculations and report, and the designer's risk assessment (where CDM is compliant).

The Architect will not be held responsible for any works carried out prior to Building Regulation/Planning Approval

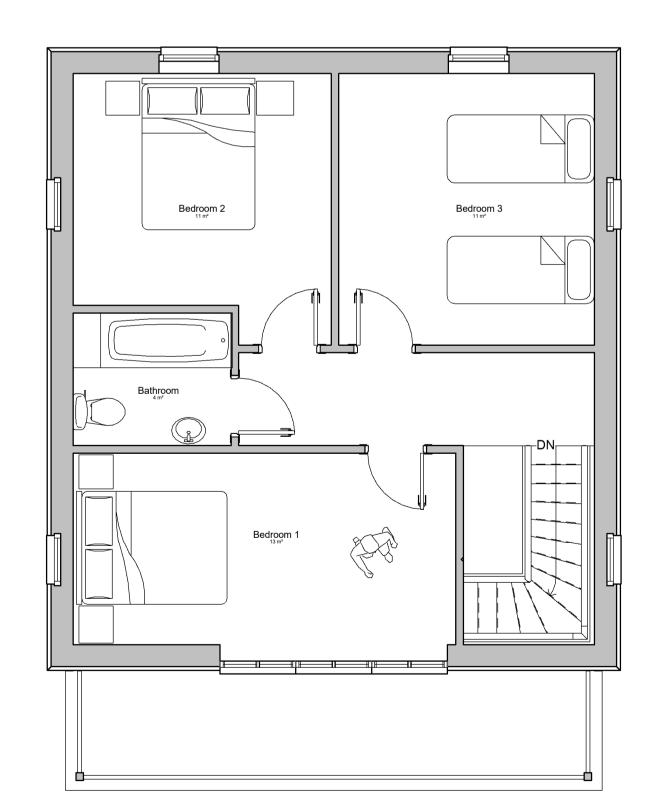
The Architect takes no responsibility for any material/product changes/alterations

Copyright
These drawings and designs are protected by the copyright design and patent act of 1988 which prevents any copying of the drawings/design without the architects permission. Under the R.I.B.A standard form of appointment JPH Architects Ltd

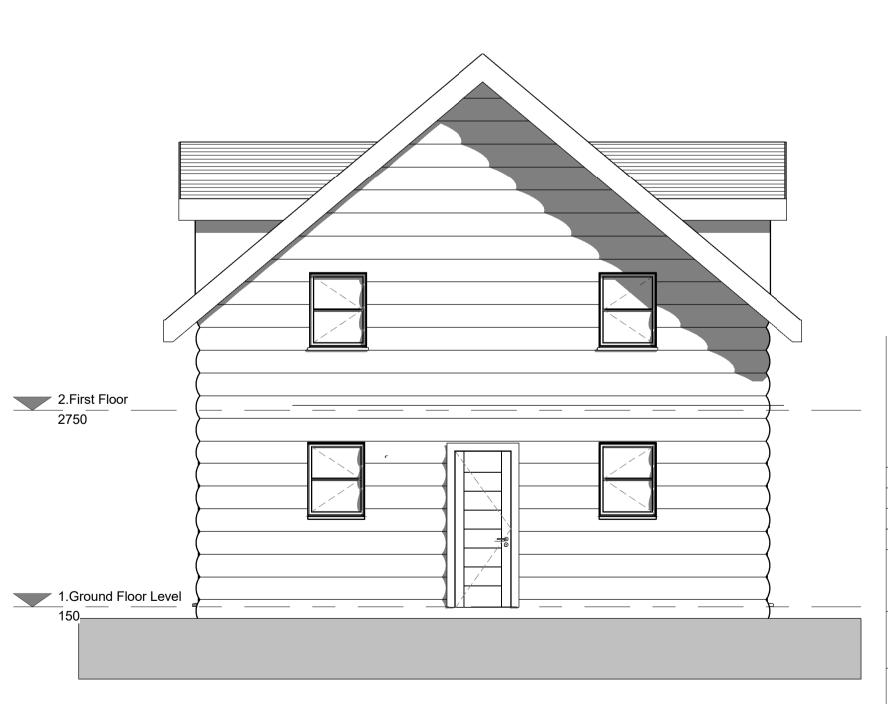
1.Ground Floor Level

Side 1 Elevation

Front Elevation







2.First Floor 1:50

Side 2 Elevation

Rear Elevation
1:50

INDICATIVE UNIT TYPES

3 BED 2 STOREY

DATE REV DESCRIPTION DWN CHECK

DRAWING NO: P02

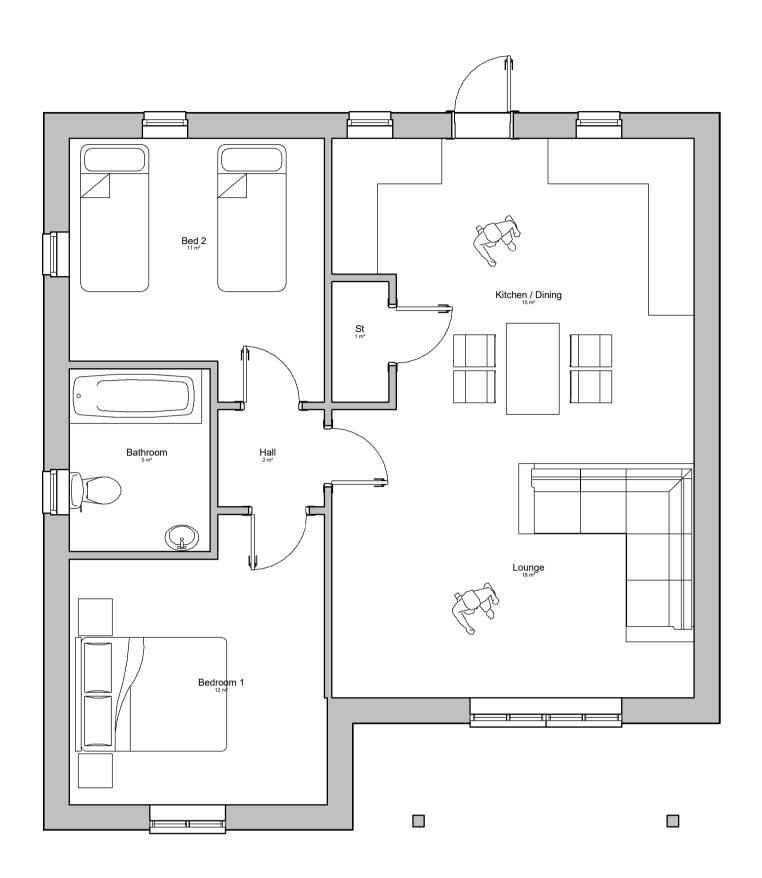
PROJECT: NORTHOP COUNTRY PARK J&T GIZZI

WORK DESCRIPTION: LODGE PARK INDICATIVE UNIT TYPE

CAD REF: P02

DATE: 21.02.19 SCALE: Varies @A1 PROJECT NO: 27_17 FILE NO:PXREF21.02.19 DRAWING TYPE:P





1.Ground Floor Level



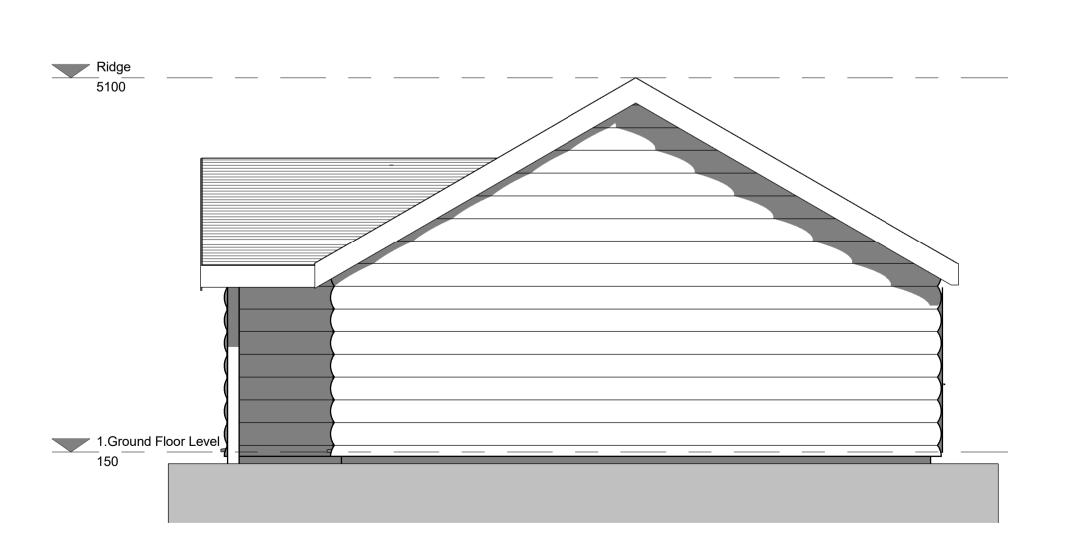
Front Elevation



Rear Elevation
1:50



Side 1 Elevation
1:50



Side 2 Elevation

INDICATIVE UNIT TYPES

2 BED 1 STOREY

DRAWING NO: P04

water) if necessary.

retain the copyright.

Regulation/Planning Approval

on site without his/her written consent.

The Architects take no responsibility for any dimensions obtained by scaling from this drawing. If no dimension is shown the recipient must ascertain the dimension specifically from the Architect or by site measurement. Supplying this drawing in digital form is solely for convenience and no reliance may be placed on digital data. All data must be checked against hard copy. Dimensions must be checked on site. Any discrepancies must be reported to the Architect immediately.

All drainage runs, connections, lines, levels and inverts are assumed, these are to be confirmed on site and agreed with LA Building Inspector and Babtie (welsh

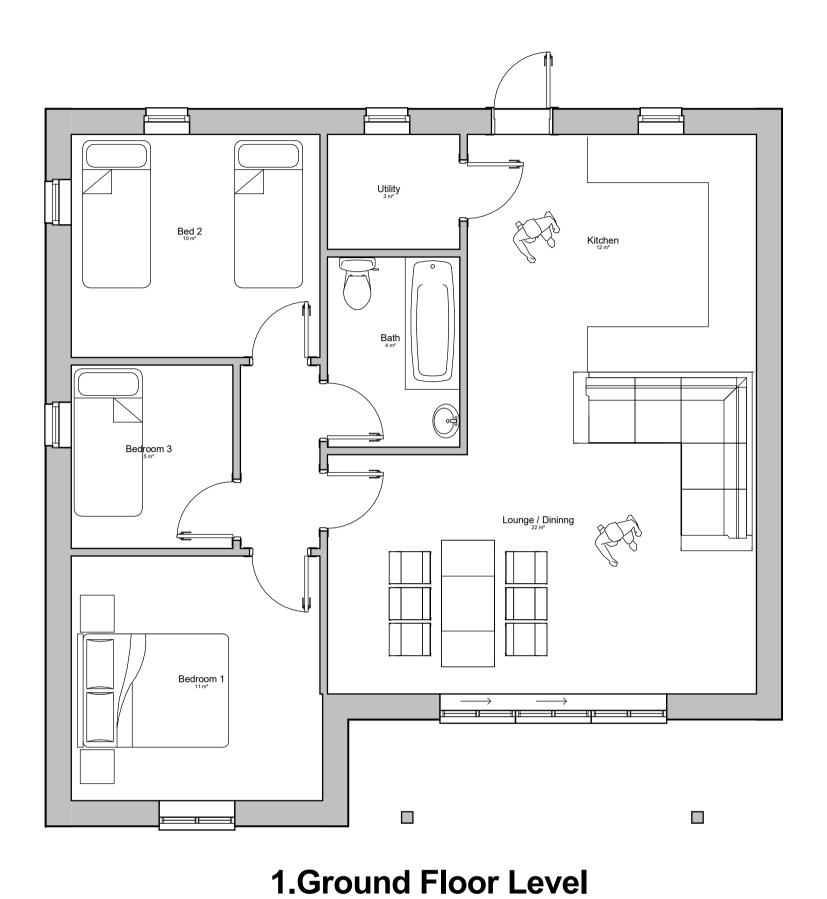
This drawing to be read in conjunction with consultants drawings, calculations and report, and the designer's risk assessment (where CDM is compliant).

The Architect will not be held responsible for any works carried out prior to Building

The Architect takes no responsibility for any material/product changes/alterations

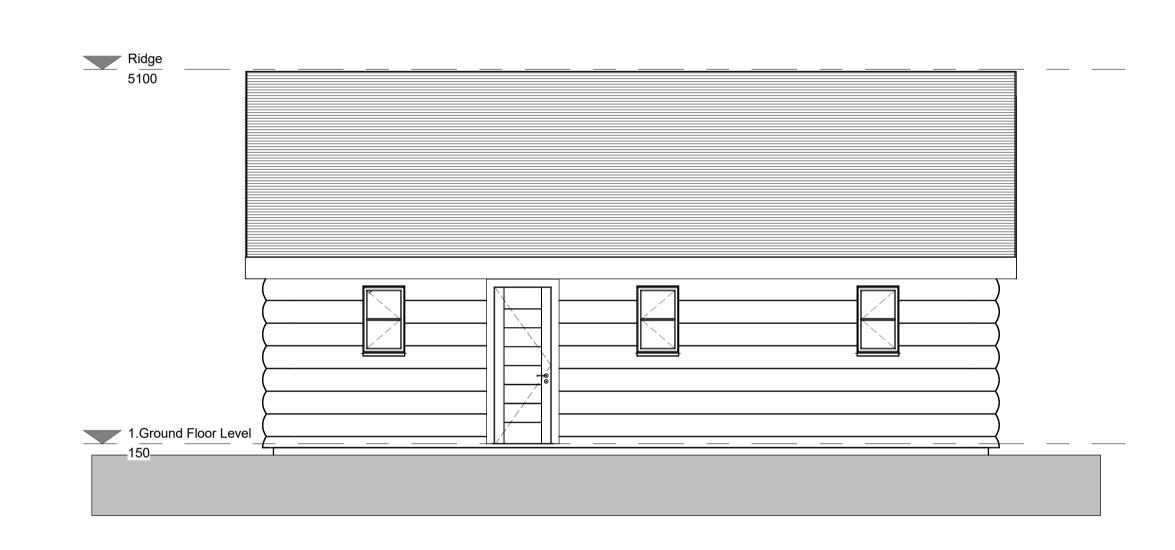
<u>Copyright</u>
These drawings and designs are protected by the copyright design and patent act of 1988 which prevents any copying of the drawings/design without the architects permission. Under the R.I.B.A standard form of appointment JPH Architects Ltd





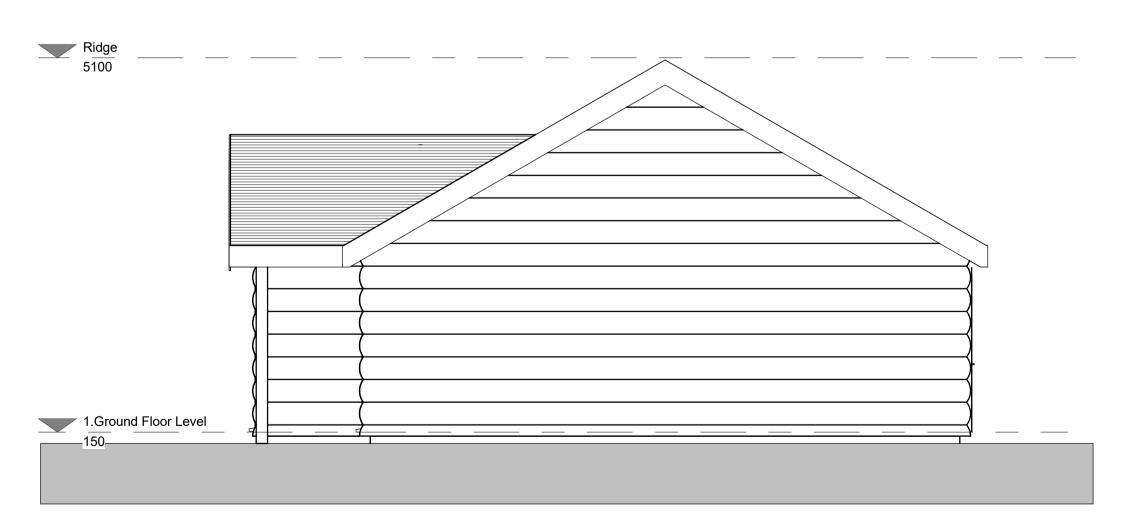


Front Elevation



Rear Elevation

1:50



Side 2 Elevation 1:50

1.Ground Floor Level

Side 1 Elevation

INDICATIVE UNIT TYPES

3 BED 1 STOREY

DATE REV DESCRIPTION DWN CHECK DRAWING NO: P05 PROJECT:
NORTHOP COUNTRY J&T GIZZI WORK DESCRIPTION: INDICATIVE UNIT TYPE LODGE PARK DATE: 21.02.19 SCALE: Varies @A1 PROJECT NO: 27_17 CAD REF: P05 FILE NO: PXREF21.02.19 DRAWING TYPE: P



DRAWING NO: P05

water) if necessary.

Regulation/Planning Approval

on site without his/her written consent.

The Architects take no responsibility for any dimensions obtained by scaling from this drawing. If no dimension is shown the recipient must ascertain the dimension specifically from the Architect or by site measurement. Supplying this drawing in digital form is solely for convenience and no reliance may be placed on digital data.

All data must be checked against hard copy. Dimensions must be checked on site.

Any discrepancies must be reported to the Architect immediately.

All drainage runs, connections, lines, levels and inverts are assumed, these are to be confirmed on site and agreed with LA Building Inspector and Babtie (welsh

This drawing to be read in conjunction with consultants drawings, calculations and

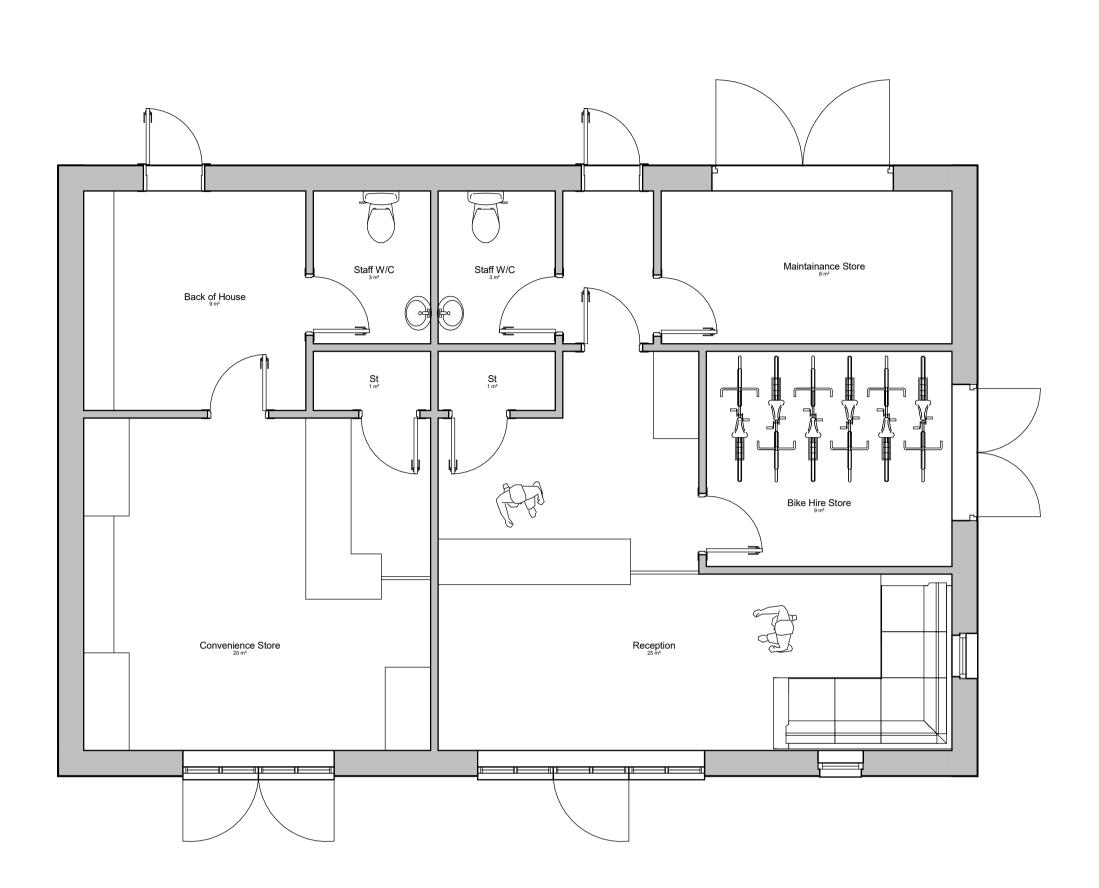
The Architect will not be held responsible for any works carried out prior to Building

The Architect takes no responsibility for any material/product changes/alterations

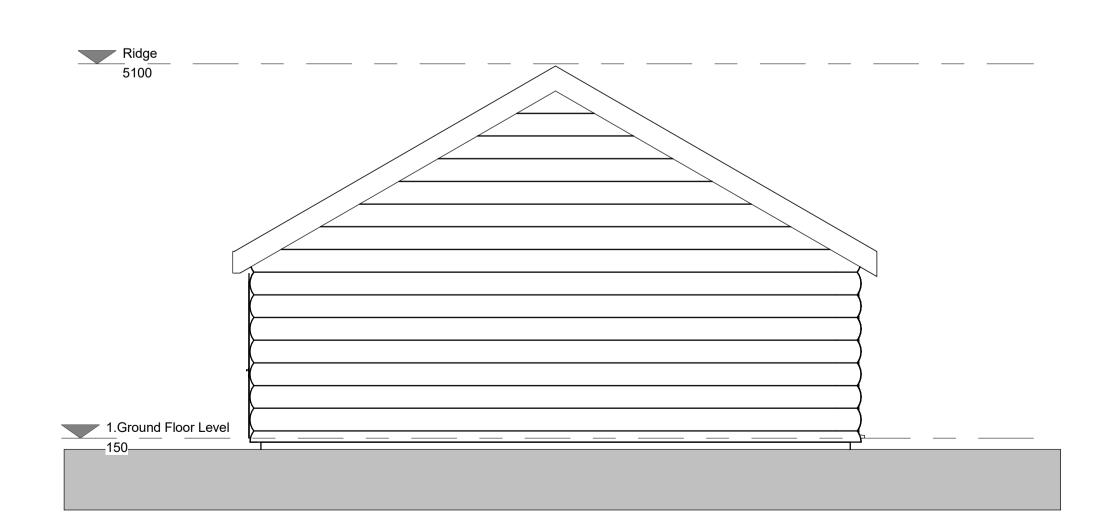
Copyright

These drawings and designs are protected by the copyright design and patent act of 1988 which prevents any copying of the drawings/design without the architects permission. Under the R.I.B.A standard form of appointment JPH Architects Ltd retain the copyright.

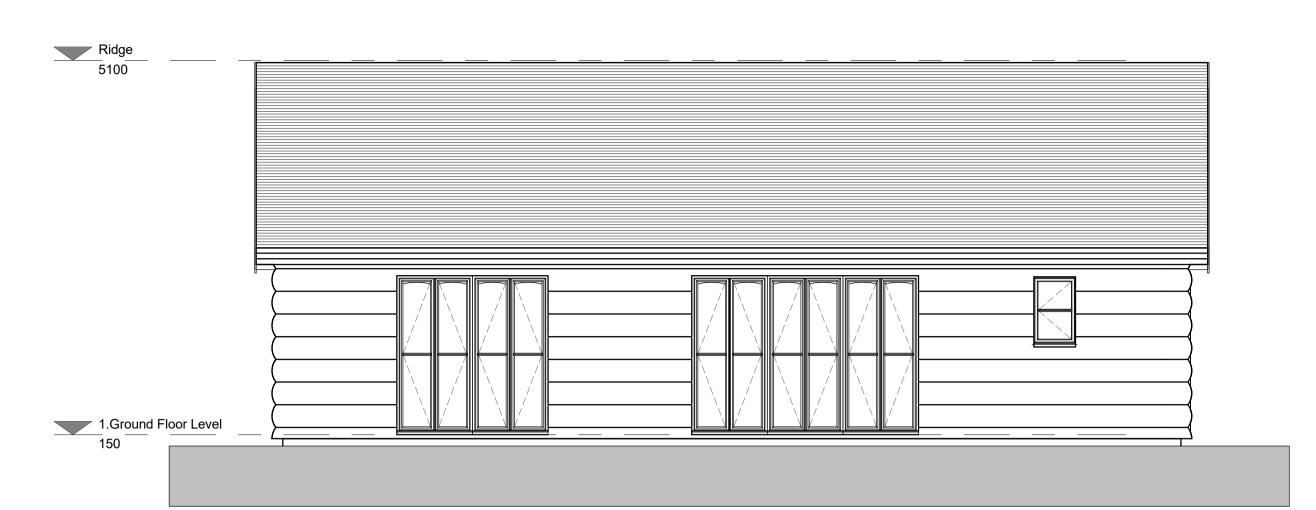
report, and the designer's risk assessment (where CDM is compliant).



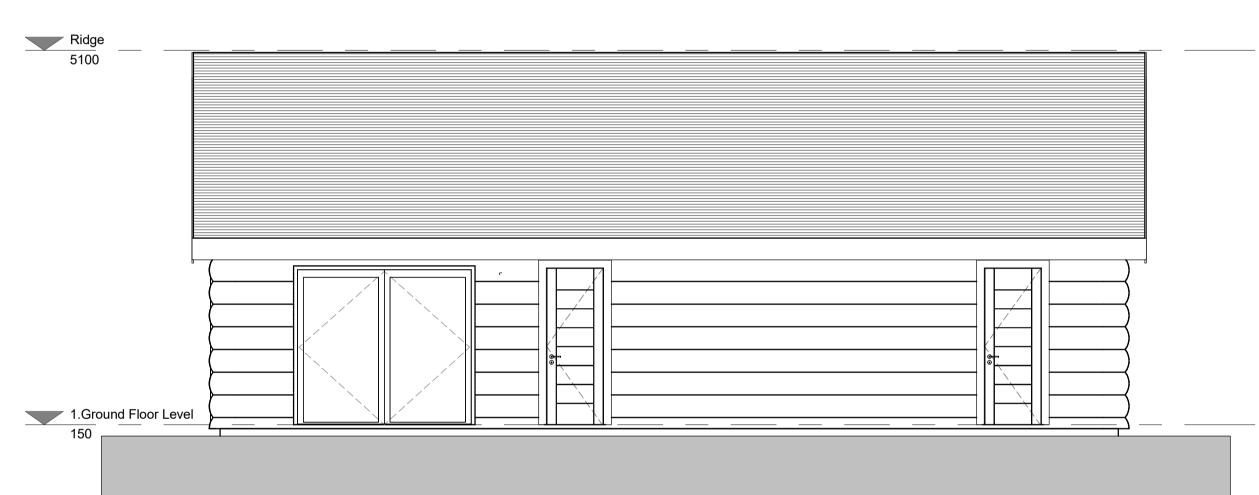
1.Ground Floor Level



Side 2 Elevation

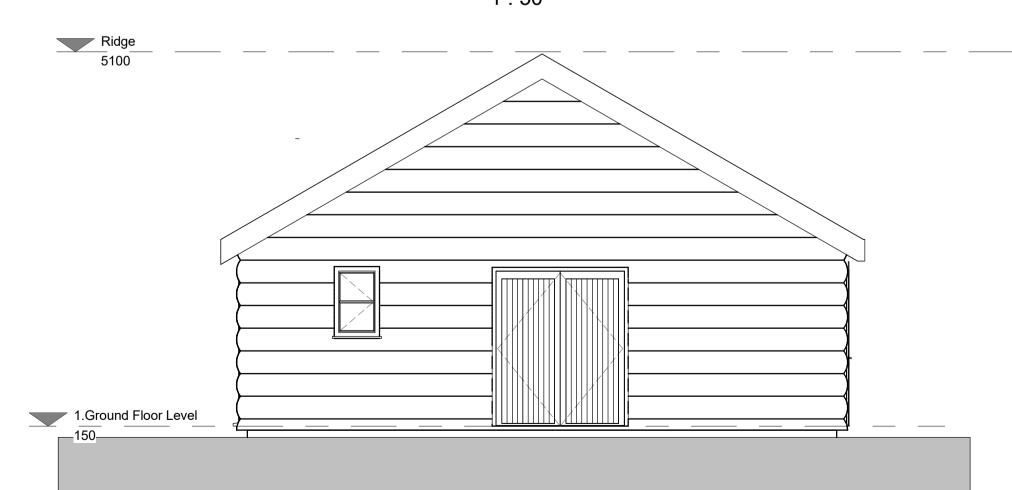


Front Elevation



Rear Elevation

1:50



Side 1 Elevation

1:50

INDICATIVE RECEPTION / SHOP

DRAWING NO: P06

The Architects take no responsibility for any dimensions obtained by scaling from this drawing. If no dimension is shown the recipient must ascertain the dimension specifically from the Architect or by site measurement. Supplying this drawing in digital form is solely for convenience and no reliance may be placed on digital data. All data must be checked against hard copy. Dimensions must be checked on site.

Any discrepancies must be reported to the Architect immediately.

All drainage runs, connections, lines, levels and inverts are assumed, these are to be confirmed on site and agreed with LA Building Inspector and Babtie (welsh water) if necessary.

This drawing to be read in conjunction with consultants drawings, calculations and report, and the designer's risk assessment (where CDM is compliant).

The Architect will not be held responsible for any works carried out prior to Building Regulation/Planning Approval

The Architect takes no responsibility for any material/product changes/alterations on site without his/her written consent.

Copyright

These drawings and designs are protected by the copyright design and patent act of 1988 which prevents any copying of the drawings/design without the architects permission. Under the R.I.B.A standard form of appointment JPH Architects Ltd retain the copyright.



DATE REV DESCRIPTION DWN CHECK

DRAWING NO: P06

PROJECT:
NORTHOP COUNTRY J&T GIZZI

WORK DESCRIPTION: LODGE PARK DRAWING TITLE:
INDICATIVE RECEPTION /
SHOP

DATE: 21.02.19 CAD REF: P06

SCALE: Varies @A1 PROJECT NO: 27_17 FILE NO: PXREF21.02.19 DRAWING TYPE: P